

PROFESSIONAL LED INDICATORS Ø8.1mm Mounting

FEATURES



537 SERIES

PACK QUANTITY = 10 PIECES

- Each product will operate over a wide voltage input range
- Bright nickel plated brass housing
- Full internal potting to resist shock and vibration
- Sealed to IP67
- True Bi-polar product for low voltage DC applications
- Other voltages including DC options available in this range

SPECIFICATIONS

Ordering Information & Typical Technical Characteristics (Ta = 25°C)

Mean Time Between Failure = 100,000 Hours. Luminous intensity figures refer to the unmodified discrete LED.

PART NUMBER	COLOUR	LENS	VOLTAGE AC/DC Vopr	CURRENT DC (mA) lopr	LUMINOUS INTENSITY Iv@20mA (mcd)	WAVE LENGTH λp (nm)	OPERATING TEMP Topr	STORAGE TEMP Tstg	RoHS
	HIGH INTENSITY							2002/33/60	
01-537-501-63	Red	Colour Diffused	12-28	6-16	11000	643	-40 ~ +95^	-40 ~ +100	Yes
01-537-521-63	Yellow	Colour Diffused	12-28	6-16	16000	591	-40 ~ +95^	-40 ~ +100	Yes
01-537-532-63	Green	Colour Diffused	12-28	6-16	23000	527	-40 ~ +95^	-40 ~ +100	Yes
01-537-930-63	Blue	Colour Diffused	12-28	6-16	7000	470	-40 ~ +95^	-40 ~ +100	Yes
01-537-997-63	Cool White	Colour Diffused	12-28	6-16	14000	*see below	-40 ~ +95^	-40 ~ +100	Yes
UNITS			Vac/Vdc	mA	mcd	nm	°C	°C	

^{^ =} Products must be derated according to the derating information. Each derating graph refers to specific LEDs. Refer to page 2.

997F-C	*Typical emission colour cool white					
х	0.245	0.361	0.356	0.264		
У	0.229	0.385	0.351	0.220		

Intensities (Iv) and colour shades of white (x,y co-ordinates) may vary between LEDs within a batch.

How to Order:

website: www.marl.co.uk • email: sales@marl.co.uk •

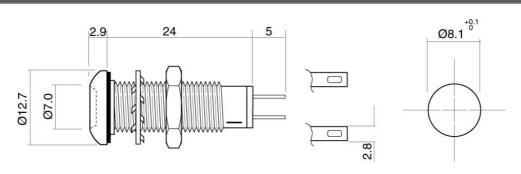
• Telephone +44 (0)1229 582430 • Fax: +44 (0)1229 585155

The information contained in this datasheet does not constitute part of any order or contract and should not be regarded as a representation relating to either products or service. Marl International reserve the right to alter without notice the specification or any conditions of supply for products or service.





537 Series



Dimensions in mm (Typical)

Mounting hole to be clean and burr free

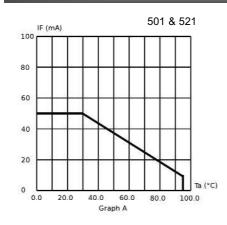
Mounting Hole

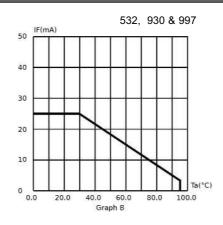
Not to scale

	MATERIALS	PUSH-ON CON	NECTORS		
Body	Nickel plated brass to BS 2874 CZ121				
Nut	Stainless Steel grade 303	ave.			
Panel Seal Viton		14.5			
Termination	Copper with silver flash finish	3.7			
Lock Washer Zinc plated steel		6			
Fresnel lens Polycarbonate					
Encapsulation	PC5430				
Header	Nylon6 A82	925-000-00 is brass tin plated. For use with 537 series lamps.	Dimensions in mm (Typical) Not to scale		

TECHNICAL CHARACTERISTICS							
SERIES	MAXIMUM POWER DISSIPATION	PANEL CUTOUT	NUT MOUNTING TORQUE	MINIMUM MOUNTING CENTRES	MIN/MAX. PANEL THICKNESS		
537	825	8.1	0.65	x,y = 14.5	1.5-13.0		
	mW	mm	Nm	mm	mm		

DERATING INFORMATION





How to Order:

website: www.marl.co.uk • email: sales@marl.co.uk •

• Telephone +44 (0)1229 582430 • Fax: +44 (0)1229 585155

The information contained in this datasheet does not constitute part of any order or contract and should not be regarded as a representation relating to either products or service. Marl International reserve the right to alter without notice the specification or any conditions of supply for products or service.

